

Proteomics

Chromatography columns and consumables

Proteomics workflow solutions



Complete proteomics workflow solutions

For researchers pursuing the next scientific breakthrough the correct workflow selection - from when the sample enters the lab until the sample is analyzed - can be imperative for their results and thesis.

We strive to create a better understanding of how to compose an optimal workflow allowing scientists to go beyond by resolving and understanding more resulting in breaking new grounds in proteomics. The workflows in this brochure offer a sampling of available solutions from Thermo Fisher Scientific.

Bottom-up: Peptide mapping

- Thermo Scientific™ SMART Digest™ kits
- Thermo Scientific™ EASY-Spray™ columns
- Thermo Scientific™ PepMap™ Neo columns
- Thermo Scientific™ Acclaim™ PepMap™ Neo columns
- Thermo Scientific™ μPAC™ HPLC columns
- Thermo Scientific™ SureSTART™ vials and caps

Middle-down

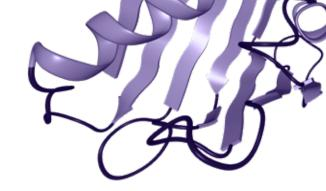
- Thermo Scientific™ MAbPac™ (U)HPLC columns
- Neo columns Thermo Scientific™ Double nanoViper™ PepMap™ Neo columns
- SureSTART vials and caps
- Thermo Scientific™ WebSeal™ well plates and mats

Top-down:

Intact mass and aggregates

- MAbPac (U)HPLC columns
- SureSTART vials and caps





Contents

Proteomics workflow solutions

	Bottom-up workflow: EASY-Spray columns	4
	Bottom-up workflow: µPAC columns	5
	Middle-down workflow: MAbPac RP columns	6
	Top-down workflow: MAbPac RP columns	7
Fea	tured products	
	PepMap Neo columns	8
	μPAC HPLC columns	9
	Capillary columns	10
	Trapping columns	11
	Emitters	12
	Digest solutions	13
	Vials and caps	14
	Well plates and sealing tapes	15



Proteomics research high resolution peptide mapping

Bottom-up proteomics liquid chromatography mass spectrometry (LC-MS) analyses using long separation columns and nano-flow rates have long been established as the mainstay of proteomics research. However, general concerns regarding robustness and reproducibility of the methodology combined with the technical challenges considered inherent to nanoLC have prevented its widespread adoption into "routine" applications, despite the potential benefits including increased sensitivity and reduced solvent consumption. Thermo Scientific™ Vanquish™ Neo UHPLC system and the Thermo Scientific™ EASY-Spray™ PepMap™ Neo UHPLC columns deliver levels of chromatographic robustness and reproducibility required for longterm trouble-free nanoLC operation under maximum performance and pressure conditions. A total of 1,600 injection cycles of BSA protein digest were performed over 176 days of continuous operation using a single EASY-Spray column.

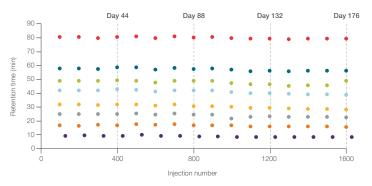


Figure 1. The retention time for 8 selected peptides from 1,600 injections of BSA protein digest over 176 days (approximately 6 months)



Thermo Scientific instruments	Cat. no.
Vanquish Neo UHPLC system	_
Thermo Scientific™ Orbitrap™ Exploris 480 mass spectrometer	_
Thermo Scientific™ EASY-Spray™ ion source	17294503
Thermo Scientific columns and trap columns	Cat. no.
EASY-Spray PepMap Neo columns	17497583
Thermo Scientific™ Acclaim™ PepMap™ 100 C18 trap column	15588090
Thermo Scientific vials and caps	Cat. no.
Thermo Scientific™ SureSTART™ 0.2 mL TPX screw vials with glass insert	17303763
Thermo Scientific™ SureSTART™ 9 mm screw caps	17314053
This workflow includes the newest recommended products	





Bottom-up workflow: µPAC columns



When aiming for comprehensive proteome analysis with deep coverage, relatively long columns such as the Thermo Scientific $^{\text{\tiny M}}$ $\mu\text{PAC}^{\text{\tiny M}}$ HPLC columns (200 cm) or Thermo Scientific EASY-Spray columns (75 cm), are typically operated with long and shallow solvent gradients, delivering the highest chromatographic performance. This is indeed a good strategy if very complex samples need to be analyzed and as much information as possible needs to be retrieved from these samples. However, daily routine proteome analysis often deals with less complex samples or could demand increased sample throughput, making total analysis times above 120 min undesirable or even impossible. Using μPAC HPLC column (50 cm), proteomics analysis can be performed with runtimes of 20-90 minutes and outstanding peak capacities and resolution. The μPAC HPLC column offer the highest resolution for peptide separations with increased column lifetimes and column-to-column reproducibility.

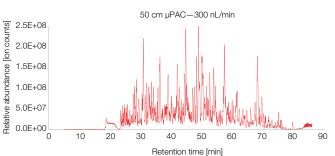
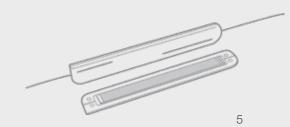


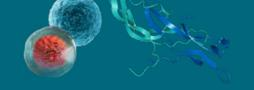
Figure 2. Basepeak MS chromatograms of 500 ng HeLa cell digest for 60 min gradients on 50 cm μ PAC HPLC column operated at 300 nL/min



Thermo Scientific instruments	Cat. no.
Vanquish Neo UHPLC system	_
Orbitrap Exploris 480 mass spectrometer	_
EASY-Spray ion source	_
Thermo Scientific emitter	Cat. no.
Thermo Scientific™ µPAC™ compatible EASY-Spray emitter	_
Thermo Scientific columns and trap columns	Cat. no.
μPAC HPLC column (50 cm)	17534876
Thermo Scientific vials and caps	Cat. no.
Thermo Scientific™ SureSTART™ 0.3 mL screw vial	17324073
SureSTART 9 mm screw cap	17314053
This workflow includes the newest recommended products	



Middle-down workflow: MAbPac RP columns



Proteomics research of post-translational modifications

The Thermo Scientific™ MAbPac™ RP capillary column is a useful tool for analyzing tryptic peptides from protein therapeutics or monoclonal antibodies. The column's moderately hydrophobic resin is demonstrated to be particularly useful when uncovering an important protein attribute such as the glycosylation site occupancy.

The short and reproducible separations, as well as the high sensitivity attributable to capillary flow highlight the applicability of this column in the clone selection and early optimization phases of biopharmaceutical development.

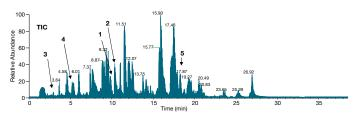


Figure 3. Labeling with H₂¹⁸O discriminates masses and helps identify glycosylation and deamidation sites



Workilow Solution	
Thermo Scientific instruments	Cat. no.
Vanquish Neo UHPLC system	_
Orbitrap Exploris 480 mass spectrometer	_
EASY-Spray ion source	_
Thermo Scientific™ AccelerOme™ automated sample preparation platform	_
Thermo Scientific columns and trap column	Cat. no.
MAbPac RP capillary column	17284503
Thermo Scientific emitter	
Thermo Scientific™ EASY-Spray™ capillary emitter, without transfer line	17214513
Thermo Scientific digest solutions	Cat. no.
Thermo Scientific™ SMART Digest™ Proteinase K kit	15618683
Thermo Scientific plates and sealing tapes	Cat. no.
Thermo Scientific™ WebSeal™ Plate+ well plate	16416449
Thermo Scientific™ WebSeal™ sealing tape	15162719
This workflow includes the newest recommended products	

Top-down workflow: MAbPac RP columns

Intact protein determination

The MAbPac RP capillary column and its unique polymer construction – very wide pores to allow the separation of large proteins – are a great alternative column to silica C4 resin technology. The silica C4 resin is often prone to carry-over contamination that can reach over 20% for a monoclonal antibody of 150,00Da.

With the minor carry-over contamination and a very sharp peak shape, the MAbPac RP capillary column's polymer construction allows washing with harsh conditions such as solvents, acids, and base making this column very robust and long-lasting.

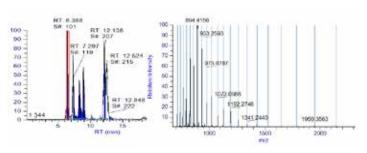
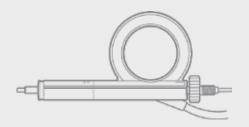


Figure 4. Deconvoluted experimental: 21429.787, theoretical monoisotopic: 21429.759



Thermo Scientific instruments	Cat. no.
Vanquish Neo UHPLC system	_
Orbitrap Exploris 480 mass spectrometer	_
EASY-Spray ion source	_
Thermo Scientific column	Cat. no.
EASY-Spray column	17294503
Thermo Scientific vials and caps	Cat. no.
Thermo Scientific™ SureSTART™ 1.5 mL screw vial	17384083
SureSTART 9 mm screw cap	17314053
This workflow includes the newest recommended products	



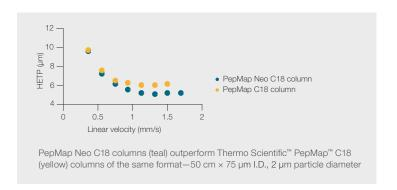
PepMap Neo columns



EASY-Spray and Double nanoViper PepMap Neo UHPLC columns for high resolution peptide mapping

Separate challenging peptide mapping samples using EASY-Spray PepMap Neo UHPLC columns. These columns feature easy connectivity, high reproducibilty, and excellent separations. Our PepMap Neo columns provide 1,500 bar pressure capability, improved column-to-column consistency, and increased efficiency. The column media is manufactured and selected to exact standards and packed at high pressure, resulting in enhanced peak symmetry, resolution, and column-to-column reproducibility that allows you to obtain greater sample coverage and sample insights. The click-and-spray format of EASY-Spray columns enables perfect connections to our mass spectrometers every time. The same column dimensions exists in Double nanoViper PepMap Neo UHPLC columns.







Video: EASY-Spray 150 mm LC columns



EASY-Spray PepMap Neo UHPLC columns

Diameter	Length (metric)	Particle size	Stationary phase	For use with	Cat. no.
	150 mm		Bottom-up	17477583	
75 µm	500 mm	2 μm C18	C18	proteomics,	17487583
	750 mm			LC-MS	17497583

Double nanoViper PepMap Neo UHPLC columns

Diameter	Length (metric)	Particle size	Stationary phase	For use with	Cat. no.
	150 mm			D 111	17447583
75 µm	500 mm	2 µm	C18	Peptide mapping, — LC-MS —	17457583
	750 mm			LO-1010 —	17467583

µPAC HPLC columns



μPAC HPLC columns for high throughput and high resolution peptide mapping

Learn more about your proteome, metabolome, and lipidome samples with μ PAC HPLC columns. These specialized columns provide the ultra-high resolution needed to extract the maximum amount of information from highly complex samples with low-flow chromatography.

- Sample coverage: µPAC HPLC columns provide comprehensive coverage that is ideal for proteomics, workflows, running both data-dependent (DDA) and data-independent acquisition (DIA) MS experiments. When used for single shot proteome analysis, nearly 10,000 identifications can be achieved.
- Column-to-column reproducibility: Each column is manufactured using the same lithographic mask, providing consitency and performance from column-to-column.
- Flow rate flexibility: μPAC HPLC columns can be operated at moderate LC pump pressures up to 350 bar over a wide range of flow rates (100 – 1,000 nL/min).





μPAC HPLC columns

Bed length	Bed width	Pillar length	Stationary phase	Temperature	Cat. no.
50 cm	315 µm	18 µm	C18	60° C	17534876

^{*} For capillary flow analysis

Capillary columns



EASY-Spray HPLC column

Ensure robust nano and capillary flow into your LC-MS using EASY-Spray HPLC columns. The integrated column/emitter design eliminates dead volume and is temperature-controlled for maximum reliability and performance. Rigorously tested to ensure maximum quality, these columns deliver maximum simplicity and ease-of-use. The capillary flow HPLC columns provide sensitive protein, peptide, and monoclonal antibody (mAb) separation. They give proteomics researchers more: throughput, sensitivity, separation power, and ease-of-use.



MAbPac reversed-phase (RP) HPLC capillary column

Use the MAbPac RP HPLC capillary column high sensitivity HPLC or LC-MS characterization of intact proteins in top-down proteomics applications where sample amount is critically limited. This versatile column can be used for peptide-mapping characterization where the capillary format balances sensitivity with throughput. Additional applications are monoclonal antibodies (mAbs), fragments, variants, antibody drug conjugates (ADCs), PEGylated proteins, and bispecific proteins. These columns have excellent resolution, long column lifetime, and low carry-over.





EASY-Spray HPLC columns

Length (metric)	Particle size	Phase	Temperature	Cat. no.	
150 mm	4 μm	PSDVB	60° C	17294503	
MAbPac RP HPLC capillary column					
Length (metric)	Particle size	Phase	Temperature	Cat. no.	
150 mm	4 um	PSDVB	110° C	17284503	
	150 mm IPLC capillary column Length (metric)	150 mm 4 μm IPLC capillary column Length (metric) Particle size	150 mm 4 μm PSDVB IPLC capillary column Length (metric) Particle size Phase	150 mm 4 μm PSDVB 60° C IPLC capillary column Length (metric) Particle size Phase Temperature	

Trapping columns



Acclaim PepMap 100 C18 HPLC column

Feature high loading capacity for exceptional suitability in the analysis of low abundant peptides in complex proteomics samples with Acclaim PepMap 100 C18 HPLC columns. Acclaim PepMap HPLC columns offer lengths targeting fast or high resolution peptide separation.



μPAC trapping column

Perform large volume (>5 μ L) sample injections on capillary and nano-columns with μ PAC trapping columns with minimal impact on your total low-flow chromatography analysis time. Their C18 stationary phase support morphology is designed to perfectly match that of capillary and nano- μ PAC HPLC columns, with carefully selected dimensions and surface chemistry.





Acclaim PepMap 100 C18 HPLC columns

Diameter	Length (metric)	Particle size	Stationary phase	Package	Cat. no.	
75 μm	20 mm	3 µm	C18	2	15588090	
PepMap Neo trap cartridge holder						
Length (metr	ic)			Package	Cat. no.	



Emitters



EASY-Spray nano and capillary emitters

Connect your nano or capillary column to your Thermo Fisher Scientific mass spectrometers (MS) more easily using EASY-Spray nano and capillary emitters. The nano and capillary emitters act as a column-independent sprayer, allowing the introduction of low flow from nano and capillary columns without troublesome handling of traditional spray needles. There are two versions of emitters available: with and without integrated transfer lines. These sprayers are ideal for protein and peptide separation using nano and capillary HPLC.



μPAC compatible EASY-Spray emitter

The μPAC compatible EASY-Spray emitter is equipped with a stainless steel 50 μm through-bore union. Achieve high resolution separations in low-flow applications when using this emitter to connect a μPAC HPLC column and a transfer line with a Thermo Scientific EASY-Spray ion source.





EASY-Spray nano and capillary emitters

Diameter	Туре	Cat. no.
20 μm	Nano EASY-Spray emitter with transfer line	16652037
75 µm	Capillary EASY-Spray emitter with transfer	16662037
10 µm	Nano EASY-Spray emitter, bullet type without transfer line	17204513
15 µm	Capillary EASY-Spray emitter, bullet type without transfer line	17214513

Digest solutions

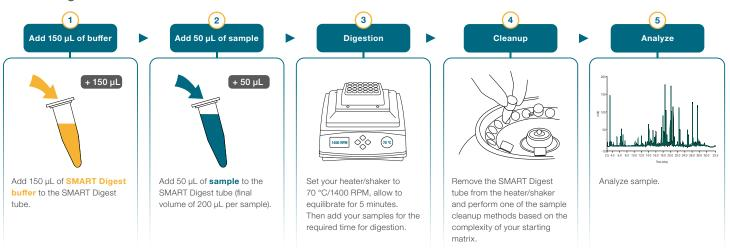


SMART Digest kits for fast and robust partial or full protein digestion

Obtain high quality analytical results from protein digests using SMART Digest kits. A significant advance in sample preparation for biopharmaceutical protein research, the kits provide fast and simple protein digestion with high reproducibility, high sensitivity, and high levels of data quality in a format that's compatible with automation. The SMART Digest kits are a significant improvement over current in-solution protein digestion technologies, which are not reproducible, have poor sensitivity, and employ protracted methodologies not amenable to automation.



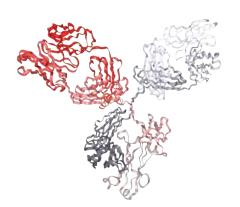
SMART Digest Kit workflow





SMART Digest Proteinase K kit with SOLAµ/collection plate

Туре	For use	Cat. no.
Protein digestion	Peptide quantitation, peptide mapping	15618683



Vials and caps

Bottom-up Bottom-up
EASY-Spray µPAC
workflow workflow

Middle-down MAbPac RP workflow Top-down MAbPac RP workflow

SureSTART 0.3 mL screw glass vials

Choose SureSTART 0.3 mL glass screw top microvials, performance level 3, when you need to maximize the injection volume for <2 mL samples.



SureSTART 1.5 mL screw glass vials

Choose SureSTART 1.5 mL total recovery glass screw top microvials, performance level 3, when you need to maximize the injection volume for <2 mL samples.



SureSTART 0.2 mL TPX screw vial with glass insert

Use the SureSTART TPX screw top microvial with glass insert, performance level 3, when you are working with <2 mL samples and need maximum sample injection. This microvial is made of amber TPX polymethylpentene (PMP), which is lightweight and transparent and has both heat and chemical resistant properties. The fixed glass conical insert removes the need to assemble a vial and insert prior to use.



SureSTART 9 mm screw caps

Use SureSTART 9 mm screw caps with screw vials that have a 9 mm opening, including our SureSTART 2 mL glass screw vials, 2 mL gold-grade glass screw vials, total recovery glass screw microvials for <2 mL samples, 1.7 mL high recovery glass screw vials, and glass screw microvials for <2 mL samples (Level 3).





SureSTART vials

Material	Total volume	Usable volume	Cat. no.
Clear glass	0.3 mL	0.25 mL	17324073
Clear glass	1.5 mL	1.10 mL	17384083
Amber TPX	0.2 mL	0.15 mL	17303763

SureSTART screw caps

Septum	Closure material	Hardness	Thickness	Closure size	Cat. no.
White silicone/red PTFE	Black polypropylene	54 shore	1.3 mm	9 mm	17314053

Well plates and sealing tapes



WebSeal Plate+ glass coated plastic well plates, 2nd generation

Samples that require glass vials can now benefit from high-throughput analysis using these glass-coated well plates. Our second-generation WebSeal Plate+ glass coated plastic plates are the solution to pure plastic plates that cause poor solvent stability or loss of product due to adsorption onto plastic well walls. The Webseal Plate+ products are glass coated using state-of-the-art technology for higher density coating (thickness of 200 Å) to improve solvent stability and reproducibility, especially for biomolecules that adsorb onto plastic walls.



WebSeal sealing tapes

Effectively seal all microplate formats with WebSeal sealing tapes. Available in a selection of thin, lightweight materials and adhesives to meet the needs of any application or assay, they minimize evaporation and protect samples from contamination and spilling.





WebSeal Plate+ well plates

Туре	Material	Diameter	Volume	Unit size	Cat. no.		
Microplate	Polypropylene	14.6 x 7 mm	220 µL	10	16416449		
WebSeal sealing tapes							
Туре	Material	Color	Compatibility	Unit size	Cat. no.		
Non-sterile	PET, silicone	Clear	All microplates	100	15162719		



Chromatography columns and consumables

Available to order online

Click. Done!



Key features of online ordering

- 24/7 track your order status and view invoices online
- Check order history and easily reorder your favorite products
- Buy all your Thermo Scientific consumables in one place
- View account specific pricing and access web-only price promotions
- Educational resources available online with training courses and webinars for your applications

Find more information on SureStart products at eu.fishersci.com/go/thermochrom

Distributed by Fisher Scientific. Contact us today:

Austria: fishersci.at Belgium: fishersci.be Denmark: fishersci.dk Germany: fishersci.de Ireland: fishersci.ie Italy: fishersci.it Finland: fishersci.fi France: fishersci.fr Netherlands: fishersci.nl Norway: fishersci.no Portugal: fishersci.pt Spain: fishersci.es Sweden: fishersci.se Switzerland: fishersci.ch UK: fishersci.co.uk fisher scientific

part of Thermo Fisher Scientific

For Research Use Only. Not for use in diagnostic procedures. © 2023 Thermo Fisher Scientific Inc. All rights reserved. All trademarks are the property of Thermo Fisher Scientific Inc. or its subsidiaries. This information is presented as an example of the capabilities of Thermo Fisher Scientific Inc. products. It is not intended to encourage use of these products in any manners that might infringe the intellectual property rights of others. Specifications, terms and pricing are subject to change. Not all products are available in all countries. Please consult your local sales representative for details. BR001176-FEMEA-UK-EM-0123